Thin-Film RF/Microwave Filters 1206 High Performance Low Pass 8W LP1206A0700ASTR - SMD Termination



ITF TECHNOLOGY

The ITF SMD Filter is based on thin-film multilayer technology. The technology provides a miniature part with excellent high frequency performance and rugged construction for reliable automatic assembly.

The ITF Filter is offered in a variety of frequency bands compatible with various types of high frequency wireless systems.

FEATURES

- · Small size: 1206
- Frequency: 700MHz
- Sharp attenuation slope
- Characteristic impedance: 500hm
- Operating/Storage temp: -40°C +85°C
- Low profile
- Rugged construction
- Taped and reeled
- Power handling: 8W

APPLICATIONS

- · Mobile communications
- Satellite TV receivers
- **GPS**
- Vehicle location systems
- Wireless LAN's

FINAL QUALITY INSPECTION

Finished parts are 100% tested for electrical parameters and visual/ mechanical characteristics. Each production lot is evaluated on a sample basis for:

· Static Humidity: 85°C, 85% RH, 160 hours

· Endurance: 125°C, IR, 4 hours

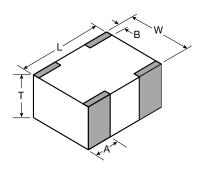
TERMINATION

Nickel/ Lead freeSolder coating (Sn100) compatible with automatic soldering technologies: reflow, wave soldering, vapor phase and manual.

HOW TO ORDER



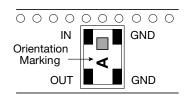
DIMENSIONS (TOP VIEW)



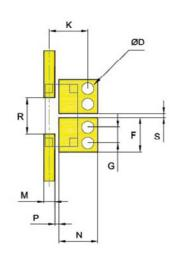
mm (inches)

L	3.08±0.1 (0.121±0.004)
W	1.60±0.1 (0.063±0.004)
Т	0.87±0.1 (0.034±0.004)
Α	0.61±0.25 (0.028±0.010)
В	0.35±0.15 (0.014±0.006)

TERMINAL AND LAYOUT (TOP VIEW)



RECOMMENDED PAD LAYOUT



mm (inches)

F	1.70±0.05 (0.067±0.002)
G	0.78±0.05 (0.031±0.002)
К	1.91±0.10 (0.075±0.004)
М	0.54±0.025 (0.021±0.001)
N	1.93±0.05 (0.076±0.002)
Р	0.21±0.04 (0.008±0.002)
R	1.80±0.04 (0.071±0.002)
S	0.20±0.04 (0.008±0.002)
D	0.60±0.10 (0.024±0.004)

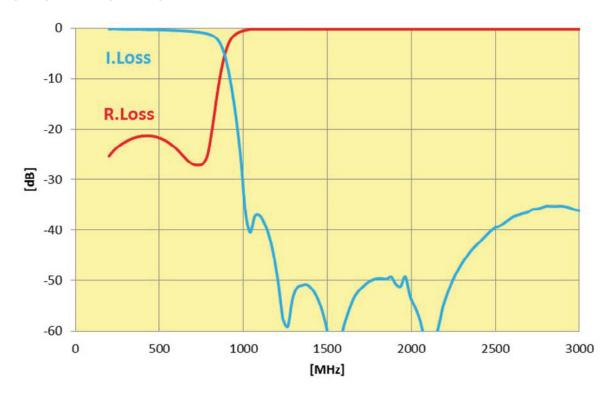
Thin-Film RF/Microwave Filters 1206 High Performance Low Pass 8W LP1206A0700ASTR - SMD Termination



ELECTRICAL CHARACTERISTICS

P/N	I.Loss @ 700MHz	R.Loss @ 700MHz	Attenuation
LP1206A0700ASTR	0.8dB max.	-20dB	-20dB at 980MHz -45dB at 1400MHz -45dB at 2100MHz -30dB at 2800MHz

TYPICAL ELECTRICAL PERFORMANCE



Thin-Film RF/Microwave Filters 1206 High Performance Low Pass 8W LP1206A0860ASTR - SMD Termination



ITF TECHNOLOGY

The ITF SMD Filter is based on thin-film multilayer technology. The technology provides a miniature part with excellent high frequency performance and rugged construction for reliable automatic assembly.

The ITF Filter is offered in a variety of frequency bands compatible with various types of high frequency wireless systems.

FEATURES

- · Small size: 1206
- Frequency: 860MHz
- Sharp attenuation slope
- Characteristic impedance: 500hm
- Operating/Storage temp: -40°C +85°C
- Low profile
- Rugged construction
- Taped and reeled
- Power handling: 8W

APPLICATIONS

- · Mobile communications
- Satellite TV receivers
- **GPS**
- Vehicle location systems
- Wireless LAN's

FINAL QUALITY INSPECTION

Finished parts are 100% tested for electrical parameters and visual/ mechanical characteristics. Each production lot is evaluated on a sample basis for:

- · Static Humidity: 85°C, 85% RH, 160 hours
- · Endurance: 125°C, IR, 4 hours

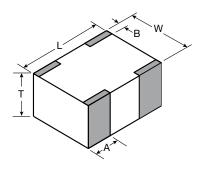
TERMINATION

Nickel/ Lead freeSolder coating (Sn100) compatible with automatic soldering technologies: reflow, wave soldering, vapor phase and manual.

HOW TO ORDER



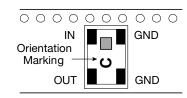
DIMENSIONS (TOP VIEW)



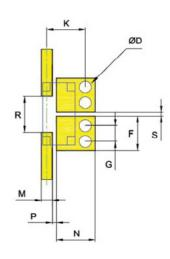
mm (inches)

()		
L	3.08±0.1 (0.121±0.004)	
W	1.60±0.1 (0.063±0.004)	
т	0.87±0.1 (0.034±0.004)	
Α	0.61±0.25 (0.028±0.010)	
В	0.35±0.15 (0.014±0.006)	

TERMINAL AND LAYOUT (TOP VIEW)



RECOMMENDED PAD LAYOUT



mm (inches)

F	1.70±0.05 (0.067±0.002)
G	0.78±0.05 (0.031±0.002)
K	1.91±0.10 (0.075±0.004)
М	0.54±0.025 (0.021±0.001)
N	1.93±0.05 (0.076±0.002)
Р	0.21±0.04 (0.008±0.002)
R	1.80±0.04 (0.071±0.002)
s	0.20±0.04 (0.008±0.002)
D	0.60±0.10 (0.024±0.004)

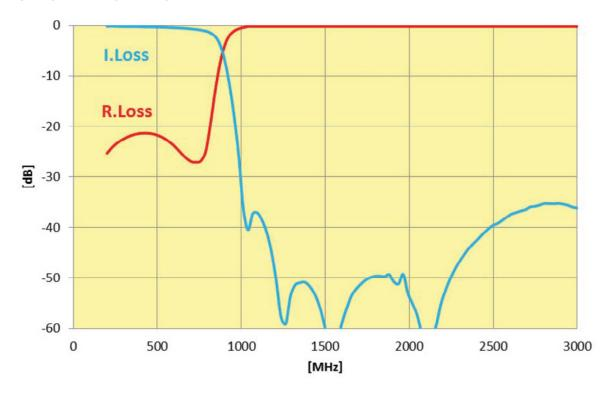
Thin-Film RF/Microwave Filters 1206 High Performance Low Pass 8W LP1206A0860ASTR - SMD Termination



ELECTRICAL CHARACTERISTICS

P/N	I.Loss @ 860MHz	R.Loss @ 860MHz	Attenuation
LP1206A0860ASTR	0.85dB max.	-18dB	-25dB at 1204MHz -45dB at 1720MHz -45dB at 2580MHz -30dB at 3440MHz

TYPICAL ELECTRICAL PERFORMANCE



Thin-Film RF/Microwave Filters 1206 High Performance Low Pass 8W LP1206A1000ASTR - SMD Termination



ITF TECHNOLOGY

The ITF SMD Filter is based on thin-film multilayer technology. The technology provides a miniature part with excellent high frequency performance and rugged construction for reliable automatic assembly.

The ITF Filter is offered in a variety of frequency bands compatible with various types of high frequency wireless systems.

FEATURES:

- · Small size: 1206
- · Frequency: 1000MHz
- · Sharp attenuation slope
- · Characteristic impedance: 500hm
- Operating / Storage temp: -40°C ÷ +85°C
- · Low profile
- · Rugged construction
- Taped and reeled
- · Power handling: 8W

APPLICATIONS:

- Mobile communications
- Satellite TV receivers
- GPS
- Vehicle location systems
- Wireless LAN's

FINAL QUALITY INSPECTION:

Finished parts are 100% tested for electrical parameters and visual/ mechanical characteristics. Each production lot is evaluated on a sample basis for:

- Static Humidity: 85°C, 85% RH, 160 hours
- Endurance: 125°C, IR, 4 hours

TERMINATION:

Nickel/ Lead-Free Solder coating (Sn100) compatible with automatic soldering technologies: reflow, wave soldering, vapor phase and manual.

PART NUMBER CODE: LP 1206 A XXXX ASTR Frequency (MHz)

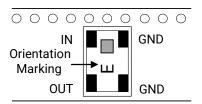
DIMENSIONS

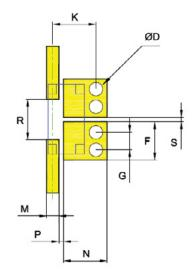
(TOP VIEW)

mm (inches)

	· · · · · · · · · · · · · · · · · · ·
	3.08±0.1
_	(0.121±0.004)
w	1.60±0.1
VV	(0.063±0.004)
-	0.87±0.1
	(0.034±0.004)
Δ	0.61±0.25
A	(0.028±0.010)
B	0.35±0.15
В	(0.014±0.006)

TERMINALS (TOP VIEW)



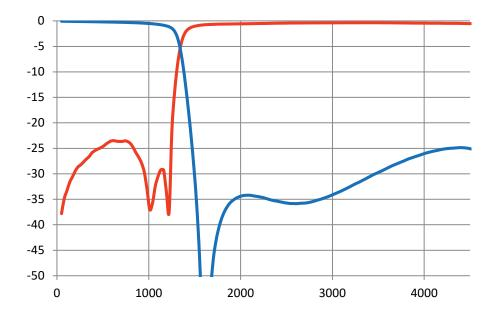


(mm)		
F	1.70±0.05	
G	0.78±0.05	
K	1.91±0.10	
М	0.54±0.025	
N	1.93±0.05	
Р	0.21±0.04	
R	1.80±0.04	
S	0.20±0.04	
D	0.6±0.1	



ELECTRICAL CHARACTERISTICS

P/N	I.Loss	R.Loss	ATTENUATION
	@ 1000MHz	@ 1000MHz	[min.]
LP1206A1000ASTR	0.7dB max.	-15dB	-30dB at 1500-2000MHz -25dB at 2000-3000MHz -25dB at 3000-4000MHz



Thin-Film RF/Microwave Filters 1206 High Performance Low Pass 8W LP1206A1100ASTR - SMD Termination



ITF TECHNOLOGY

The ITF SMD Filter is based on thin-film multilayer technology. The technology provides a miniature part with excellent high frequency performance and rugged construction for reliable automatic assembly.

The ITF Filter is offered in a variety of frequency bands compatible with various types of high frequency wireless systems.

FEATURES:

- Small size: 1206
- Frequency: 1100MHz
- Sharp attenuation slope
- Characteristic impedance: 500hm
- Operating / Storage temp: -40°C ÷ +85°C
- Low profile
- Rugged construction
- Taped and reeled
- Power handling: 8W

APPLICATIONS:

- · Mobile communications
- Satellite TV receivers
- GPS
- Vehicle location systems
- Wireless LAN's

FINAL QUALITY INSPECTION:

Finished parts are 100% tested for electrical parameters and visual/ mechanical characteristics. Each production lot is evaluated on a sample basis for:

- Static Humidity: 85°C, 85% RH, 160 hours
- Endurance: 125°C, IR, 4 hours

TERMINATION:

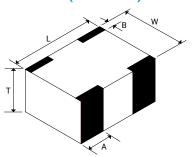
Nickel/ Lead-Free Solder coating (Sn100) compatible with automatic soldering technologies: reflow, wave soldering, vapor phase and manual.

PART NUMBER CODE:

LP 1206 A XXXX ASTR Frequency (MHz)

DIMENSIONS

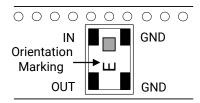
(TOP VIEW)

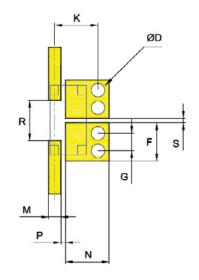


mm (inches) 3.08±0.1 (0.121±0.004) 1.60±0.1 W (0.063±0.004) 0.87±0.1 Т (0.034±0.004) 0.61±0.25 (0.028±0.010) 0.35±0.15 В

(0.014±0.006)

TERMINALS (TOP VIEW)





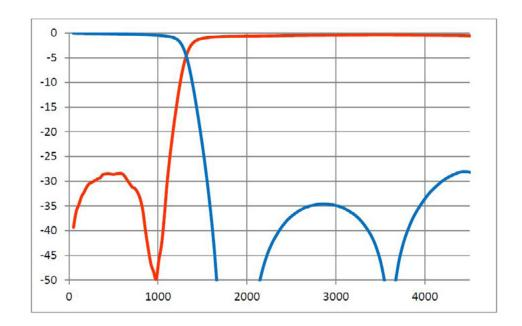
(mm)		
F	1.70±0.05	
G	0.78±0.05	
K	1.91±0.10	
M	0.54±0.025	
N	1.93±0.05	
P	0.21±0.04	
R	1.80±0.04	
S	0.20±0.04	
D	0.6±0.1	

Thin-Film RF/Microwave Filters 1206 High Performance Low Pass 8W LP1206A1100ASTR - SMD Termination



ELECTRICAL CHARACTERISTICS

P/N	I.Loss @ 1100MHz	R.Loss @ 1100MHz	ATTENUATION [min.]
LP1206A1100ASTR	0.8dB max.	-15dB	-30dB at 2000-4000MHz



Thin-Film RF/Microwave Filters 1206 High Performance Low Pass 8W LP1206A1500ASTR - SMD Termination



ITF TECHNOLOGY

The ITF SMD Filter is based on thin-film multilayer technology. The technology provides a miniature part with excellent high frequency performance and rugged construction for reliable automatic assembly.

The ITF Filter is offered in a variety of frequency bands compatible with various types of high frequency wireless systems.

FEATURES:

- · Small size: 1206
- · Frequency: 1500MHz
- · Sharp attenuation slope
- Characteristic impedance: 500hm
- Operating / Storage temp: -40°C ÷ +85°C
- · Low profile
- Rugged construction
- Taped and reeled
- Power handling: 8W

APPLICATIONS:

- Mobile communications
- Satellite TV receivers
- GPS
- Vehicle location systems
- Wireless LAN's

FINAL QUALITY INSPECTION:

Finished parts are 100% tested for electrical parameters and visual/ mechanical characteristics. Each production lot is evaluated on a sample

- Static Humidity: 85°C, 85% RH, 160 hours
- Endurance: 125°C, IR, 4 hours

TERMINATION:

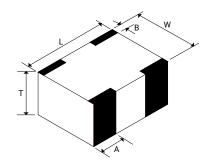
Nickel/ Lead-Free Solder coating (Sn100) compatible with automatic soldering technologies: reflow, wave soldering, vapor phase and manual.

PART NUMBER CODE:

LP 1206 A XXXX ASTR Frequency

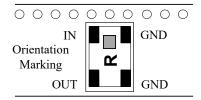
(MHz)

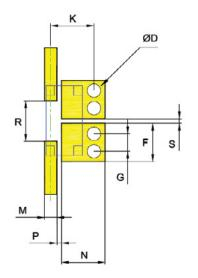
DIMENSIONS (TOP VIEW)



mm (inches)		
L 3.08±0.1 (0.121±0.004)		
W	1.60±0.1 (0.063±0.004)	
Т	0.87±0.1 (0.034±0.004)	
Α	0.61±0.25 (0.028±0.010)	
В	0.35±0.15 (0.014±0.006)	

TERMINALS (TOP VIEW)



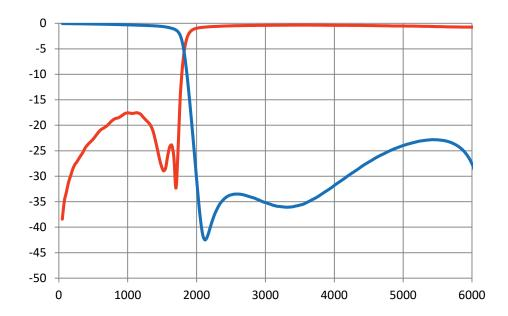


(mm)	
F	1.70±0.05
G	0.78±0.05
K	1.91±0.10
М	0.54±0.025
N	1.93±0.05
Р	0.21±0.04
R	1.80±0.04
S	0.20±0.04
D	0.6±0.1



ELECTRICAL CHARACTERISTICS

P/N	I.Loss @ 1500MHz	R.Loss @ 1500MHz	ATTENUATION [min.]
LP1206A1500ASTR	0.8dB max.	-15dB	-30dB at 2000-3000MHz -25dB at 3000-4000MHz -20dB at 4500-6000MHz



121219

Thin-Film RF/Microwave Filters 1206 High Performance Low Pass 8W LP1206A1600ASTR - SMD Termination



ITF TECHNOLOGY

The ITF SMD Filter is based on thin-film multilayer technology. The technology provides a miniature part with excellent high frequency performance and rugged construction for reliable automatic assembly.

The ITF Filter is offered in a variety of frequency bands compatible with various types of high frequency wireless systems.

FEATURES:

- · Small size: 1206
- · Frequency: 1600MHz
- · Sharp attenuation slope
- Characteristic impedance: 500hm
- Operating / Storage temp: -40°C ÷ +85°C
- · Low profile
- Rugged construction
- Taped and reeled
- Power handling: 8W

APPLICATIONS:

- Mobile communications
- Satellite TV receivers
- GPS
- Vehicle location systems
- Wireless LAN's

FINAL QUALITY INSPECTION:

Finished parts are 100% tested for electrical parameters and visual/ mechanical characteristics. Each production lot is evaluated on a sample

- Static Humidity: 85°C, 85% RH, 160 hours
- Endurance: 125°C, IR, 4 hours

TERMINATION:

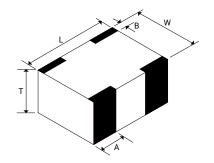
Nickel/ Lead-Free Solder coating (Sn100) compatible with automatic soldering technologies: reflow, wave soldering, vapor phase and manual.

PART NUMBER CODE:

LP 1206 A XXXX ASTR Frequency

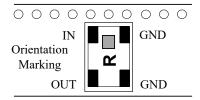
(MHz)


DIMENSIONS (TOP VIEW)



mm (inches)		
L	3.08±0.1	
	(0.121±0.004) 1.60±0.1	
W	(0.063±0.004)	
Т	0.87±0.1 (0.034±0.004)	
Α	0.61±0.25 (0.028±0.010)	
В	0.35±0.15 (0.014+0.006)	

TERMINALS (TOP VIEW)





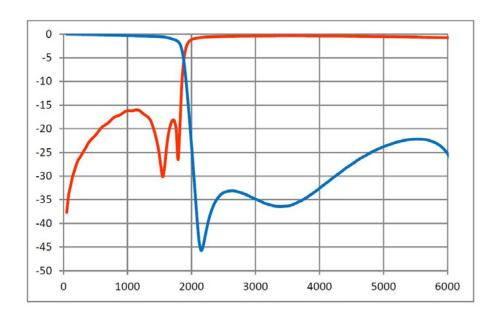
(mm)	
F	1.70±0.05
G	0.78±0.05
K	1.91±0.10
M	0.54±0.025
N	1.93±0.05
Р	0.21±0.04
R	1.80±0.04
S	0.20±0.04
D	0.6±0.1

Thin-Film RF/Microwave Filters 1206 High Performance Low Pass 8W LP1206A1600ASTR - SMD Termination



ELECTRICAL CHARACTERISTICS

P/N	I.Loss @ 1600MHz	R.Loss @ 1600MHz	ATTENUATION [min.]
LP1206A1600ASTR	0.8dB max.	-15dB	-30dB at 2200-4000MHz -20dB at 4001-6000MHz



Thin-Film RF/Microwave Filters 1206 High Performance Low Pass 8W LP1206A2000ASTR - SMD Termination



ITF TECHNOLOGY

The ITF SMD Filter is based on thin-film multilayer technology. The technology provides a miniature part with excellent high frequency performance and rugged construction for reliable automatic assembly.

The ITF Filter is offered in a variety of frequency bands compatible with various types of high frequency wireless systems.

FEATURES:

- · Small size: 1206
- · Frequency: 2000MHz
- · Sharp attenuation slope
- · Characteristic impedance: 500hm
- Operating / Storage temp: -40°C ÷ +85°C
- · Low profile
- · Rugged construction
- Taped and reeled
- · Power handling: 8W

APPLICATIONS:

- Mobile communications
- Satellite TV receivers
- GPS
- Vehicle location systems
- Wireless LAN's

FINAL QUALITY INSPECTION:

Finished parts are 100% tested for electrical parameters and visual/ mechanical characteristics. Each production lot is evaluated on a sample basis for:

- Static Humidity: 85°C, 85% RH, 160 hours
- Endurance: 125°C, IR, 4 hours

TERMINATION:

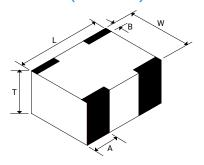
Nickel/ Lead-Free Solder coating (Sn100) compatible with automatic soldering technologies: reflow, wave soldering, vapor phase and manual.

PART NUMBER CODE:

LP 1206 A XXXX ASTR Frequency (MHz)

DIMENSIONS

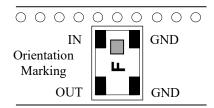
(TOP VIEW)



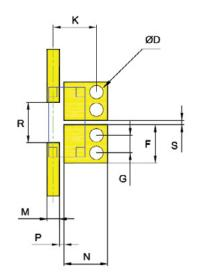
mm (inches)

(
L	3.08±0.1 (0.121±0.004)	
w	1.60±0.1 (0.063±0.004)	
Т	0.87±0.1 (0.034±0.004)	
Α	0.61±0.25 (0.028±0.010)	
В	0.35±0.15 (0.014±0.006)	

TERMINALS (TOP VIEW)



RECOMMENDED PAD LAYOUT



(mm)	
F	1.70±0.05
G	0.78±0.05
K	1.91±0.10
М	0.54±0.025
N	1.93±0.05
Р	0.21±0.04
R	1.80±0.04
S	0.20±0.04
D	0.6±0.1

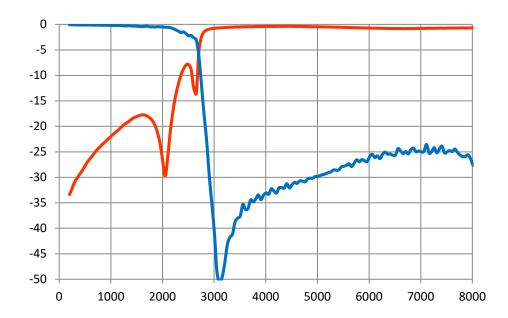
100319

Thin-Film RF/Microwave Filters 1206 High Performance Low Pass 8W LP1206A2000ASTR - SMD Termination



ELECTRICAL CHARACTERISTICS

P/N	I.Loss	R.Loss	ATTENUATION
	@ 2000MHz	@ 2000MHz	[min.]
LP1206A2000ASTR	0.7dB max.	-15dB	-27dB at 3000-4000MHz -25dB at 4000-6000MHz -20dB at 6000-8000MHz



121219

Thin-Film RF/Microwave Filters 1206 High Performance Low Pass 8W LP1206A2500ASTR - SMD Termination



ITF TECHNOLOGY

The ITF SMD Filter is based on thin-film multilayer technology. The technology provides a miniature part with excellent high frequency performance and rugged construction for reliable automatic assembly.

The ITF Filter is offered in a variety of frequency bands compatible with various types of high frequency wireless systems.

FEATURES:

- · Small size: 1206
- · Frequency: 2500MHz
- · Sharp attenuation slope
- · Characteristic impedance: 500hm
- Operating / Storage temp: -40°C ÷ +85°C
- · Low profile
- · Rugged construction
- Taped and reeled
- · Power handling: 8W

APPLICATIONS:

- Mobile communications
- Satellite TV receivers
- GPS
- Vehicle location systems
- Wireless LAN's

FINAL QUALITY INSPECTION:

Finished parts are 100% tested for electrical parameters and visual/ mechanical characteristics. Each production lot is evaluated on a sample hasis for

- Static Humidity: 85°C, 85% RH, 160 hours
- Endurance: 125°C, IR, 4 hours

TERMINATION:

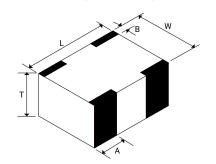
Nickel/ Lead-Free Solder coating (Sn100) compatible with automatic soldering technologies: reflow, wave soldering, vapor phase and manual.

PART NUMBER CODE:

LP 1206 A XXXX ASTR Frequency (MHz)

DIMENSIONS

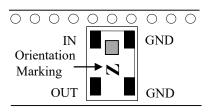
(TOP VIEW)

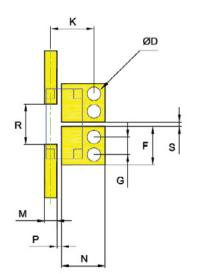


mm (inches)

iiiii (iiiciies)		
L	3.08±0.1	
-	(0.121±0.004)	
w	1.60±0.1	
VV	(0.063±0.004)	
Т	0.87±0.1	
	(0.034±0.004)	
Δ	0.61±0.25	
A	(0.028±0.010)	
В	0.35±0.15	
	(0.014±0.006)	

TERMINALS AND LAYOUT (TOP VIEW)





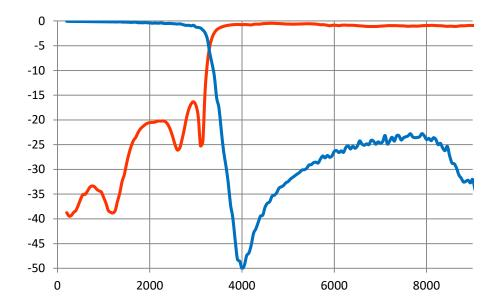
(mm)	(mm)		
F	1.70±0.05		
G	0.78±0.05		
K	1.91±0.10		
M	0.54±0.025		
N	1.93±0.05		
P	0.21±0.04		
R	1.80±0.04		
S	0.20±0.04		
D	0.6±0.1		

Thin-Film RF/Microwave Filters 1206 High Performance Low Pass 8W LP1206A2500ASTR - SMD Termination



ELECTRICAL CHARACTERISTICS

P/N	I.Loss	R.Loss	ATTENUATION
	@ 2500MHz	@ 2500MHz	[min.]
LP1206A2500ASTR	0.7dB max.	-15dB	-25dB at 4000-5000MHz -22dB at 5000-7500MHz -15dB at 7500-8500MHz



Thin-Film RF/Microwave Filters 1206 High Performance Low Pass 8W LP1206A2600ASTR - SMD Termination



ITF TECHNOLOGY

The ITF SMD Filter is based on thin-film multilayer technology. The technology provides a miniature part with excellent high frequency performance and rugged construction for reliable automatic assembly.

The ITF Filter is offered in a variety of frequency bands compatible with various types of high frequency wireless systems.

FEATURES:

- · Small size: 1206
- · Frequency: 2600MHz
- · Sharp attenuation slope
- · Characteristic impedance: 500hm
- Operating / Storage temp: -40°C ÷ +85°C
- · Low profile
- Rugged construction
- Taped and reeled
- · Power handling: 8W

APPLICATIONS:

- Mobile communications
- Satellite TV receivers
- GPS
- Vehicle location systems
- Wireless LAN's

FINAL QUALITY INSPECTION:

Finished parts are 100% tested for electrical parameters and visual/ mechanical characteristics. Each production lot is evaluated on a sample hasis for

- Static Humidity: 85°C, 85% RH, 160 hours
- Endurance: 125°C, IR, 4 hours

TERMINATION:

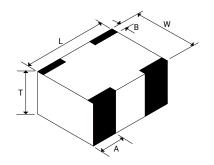
Nickel/ Lead-Free Solder coating (Sn100) compatible with automatic soldering technologies: reflow, wave soldering, vapor phase and manual.

PART NUMBER CODE:

LP 1206 A XXXX ASTR Frequency (MHz)

DIMENSIONS

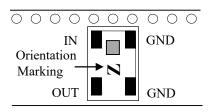
(TOP VIEW)




mm (inches)

()		
L	3.08±0.1 (0.121±0.004)	
W	1.60±0.1 (0.063±0.004)	
Т	0.87±0.1 (0.034±0.004)	
Α	0.61±0.25 (0.028±0.010)	
В	0.35±0.15 (0.014±0.006)	

TERMINALS AND LAYOUT (TOP VIEW)



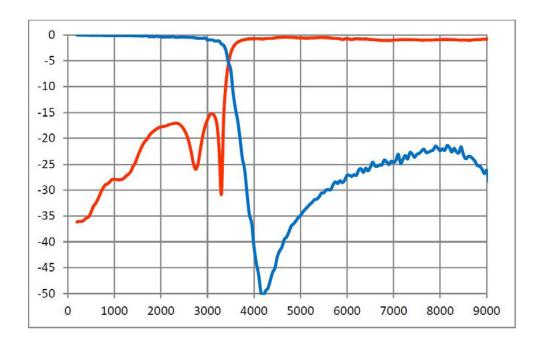


(mm)			
F	1.70±0.05		
G	0.78±0.05		
K	1.91±0.10		
M	0.54±0.025		
N	1.93±0.05		
Р	0.21±0.04		
R	1.80±0.04		
S	0.20±0.04		
D	0.6±0.1		



ELECTRICAL CHARACTERISTICS

P/N	I.Loss	R.Loss	ATTENUATION
	@ 2600MHz	@ 2600MHz	[min.]
LP1206A2600ASTR	0.7dB max.	-15dB	-25dB at 4000-6000MHz -18dB at 6001-8000MHz



Thin-Film RF/Microwave Filters 1206 High Performance Low Pass 8W LP1206A3200ASTR - SMD Termination



ITF TECHNOLOGY

The ITF SMD Filter is based on thin-film multilayer technology. The technology provides a miniature part with excellent high frequency performance and rugged construction for reliable automatic assembly.

The ITF Filter is offered in a variety of frequency bands compatible with various types of high frequency wireless systems.

FEATURES

- · Small size: 1206
- Frequency: 3.2GHz
- Sharp attenuation slope
- Characteristic impedance: 500hm
- Operating/Storage temp: -40°C +85°C
- Low profile
- Rugged construction
- Taped and reeled
- Power handling: 8W

APPLICATIONS

- · Mobile communications
- Satellite TV receivers
- **GPS**
- Vehicle location systems
- Wireless LAN's

FINAL QUALITY INSPECTION

Finished parts are 100% tested for electrical parameters and visual/ mechanical characteristics. Each production lot is evaluated on a sample basis for:

- · Static Humidity: 85°C, 85% RH, 160 hours
- · Endurance: 125°C, IR, 4 hours

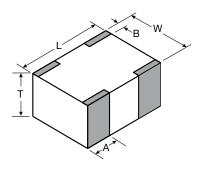
TERMINATION

Nickel/ Lead freeSolder coating (Sn100) compatible with automatic soldering technologies: reflow, wave soldering, vapor phase and manual.

HOW TO ORDER



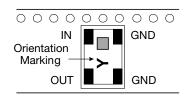
DIMENSIONS (TOP VIEW)



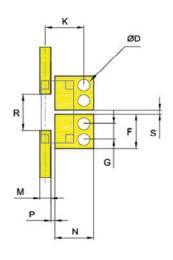
mm (inches)

iiiii (iiiciies)			
L	3.08±0.1 (0.121±0.004)		
W	1.60±0.1 (0.063±0.004)		
Т	0.87±0.1 (0.034±0.004)		
Α	0.61±0.25 (0.028±0.010)		
В	0.35±0.15 (0.014±0.006)		

TERMINAL AND LAYOUT (TOP VIEW)



RECOMMENDED PAD LAYOUT



mm (inches)

iiii (iiiciico)			
F	1.70±0.05		
	(0.067±0.002)		
G	0.78±0.05		
·	(0.031±0.002)		
К	1.91±0.10		
N.	(0.075±0.004)		
М	0.54±0.025		
IVI	(0.021±0.001)		
N	1.93±0.05		
N	(0.076±0.002)		
Р	0.21±0.04		
	(0.008±0.002)		
R	1.80±0.04		
ĸ	(0.071±0.002)		
s	0.20±0.04		
3	(0.008±0.002)		
D	0.60±0.10		
ט	(0.024±0.004)		

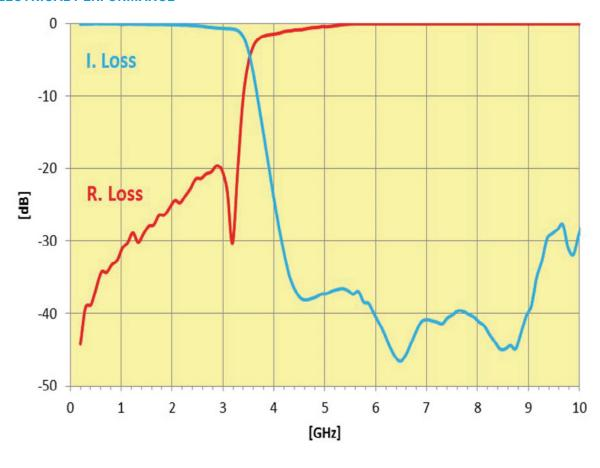
Thin-Film RF/Microwave Filters 1206 High Performance Low Pass 8W LP1206A3200ASTR - SMD Termination



ELECTRICAL CHARACTERISTICS

P/N	I.Loss @ 3.2GHz	R.Loss @ 3.2GHz	Attenuation
LP1206A3200ASTR	0.85dB max.	-20dB	-30dB at 4.48GHz -40dB at 6.4GHz -25dB at 9.6GHz -25dB at 10GHz

TYPICAL ELECTRICAL PERFORMANCE



Thin-Film RF/Microwave Filters 1206 High Performance Low Pass 8W LP1206A3500ASTR - SMD Termination



ITF TECHNOLOGY

The ITF SMD Filter is based on thin-film multilayer technology. The technology provides a miniature part with excellent high frequency performance and rugged construction for reliable automatic assembly.

The ITF Filter is offered in a variety of frequency bands compatible with various types of high frequency wireless systems.

FEATURES

- · Small size: 1206
- Frequency: 3.5GHz
- Sharp attenuation slope
- Characteristic impedance: 500hm
- Operating/Storage temp: -40°C +85°C
- Low profile
- Rugged construction
- Taped and reeled
- Power handling: 8W

APPLICATIONS

- · Mobile communications
- Satellite TV receivers
- **GPS**
- Vehicle location systems
- Wireless LAN's

FINAL QUALITY INSPECTION

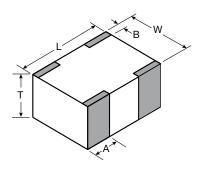
Finished parts are 100% tested for electrical parameters and visual/ mechanical characteristics. Each production lot is evaluated on a sample basis for:

- · Static Humidity: 85°C, 85% RH, 160 hours
- · Endurance: 125°C, IR, 4 hours

TERMINATION

Nickel/ Lead freeSolder coating (Sn100) compatible with automatic soldering technologies: reflow, wave soldering, vapor phase and manual.

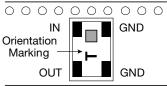
DIMENSIONS (TOP VIEW)



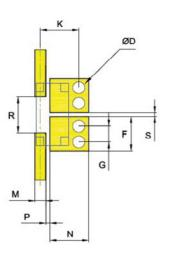
mm (inches)

•	•
L	3.08±0.1 (0.121±0.004)
w	1.60±0.1 (0.063±0.004)
Т	0.87±0.1 (0.034±0.004)
Α	0.61±0.25 (0.028±0.010)
В	0.35±0.15 (0.014±0.006)

TERMINAL AND LAYOUT (TOP VIEW)



RECOMMENDED PAD LAYOUT



mm (inches)

mm (mones)			
F	1.70±0.05		
	(0.067±0.002)		
G	0.78±0.05		
,	(0.031±0.002)		
К	1.91±0.10		
~	(0.075±0.004)		
М	0.54±0.025		
IVI	(0.021±0.001)		
N	1.93±0.05		
IN	(0.076±0.002)		
Р	0.21±0.04		
F	(0.008±0.002)		
R	1.80±0.04		
ĸ	(0.071±0.002)		
s	0.20±0.04		
9	(0.008±0.002)		
D	0.60±0.10		
ט	(0.024±0.004)		

HOW TO ORDER

LP	1206	Α	3500	Α	S	TR
\top		Τ		T	Τ	
Series	Size	Туре	Frequency (MHz)	Sub-Type	Termination	Taped & Reeled

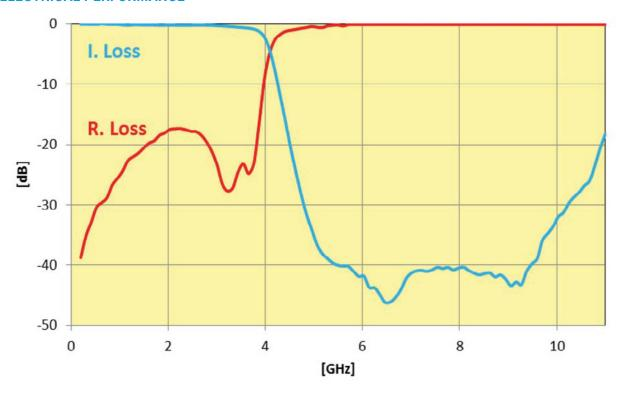
Thin-Film RF/Microwave Filters 1206 High Performance Low Pass 8W LP1206A3500ASTR - SMD Termination



ELECTRICAL CHARACTERISTICS

	P/N	I.Loss @ 3.5GHz	R.Loss @ 3.5GHz	Attenuation
LP1206	6A3500ASTR	0.7dB max.	-18dB	-30dB at 4.9GHz -40dB at 7GHz -25dB at 10.5GHz -15dB at 11GHz

TYPICAL ELECTRICAL PERFORMANCE



Thin-Film RF/Microwave Filters 1206 High Performance Low Pass 8W LP1206A3600ASTR - SMD Termination



ITF TECHNOLOGY

The ITF SMD Filter is based on thin-film multilayer technology. The technology provides a miniature part with excellent high frequency performance and rugged construction for reliable automatic assembly.

The ITF Filter is offered in a variety of frequency bands compatible with various types of high frequency wireless systems.

FEATURES

- · Small size: 1206
- Frequency: 3.6GHz
- Sharp attenuation slope
- Characteristic impedance: 500hm
- Operating/Storage temp: -40°C +85°C
- Low profile
- Rugged construction
- Taped and reeled
- Power handling: 8W

APPLICATIONS

- · Mobile communications
- Satellite TV receivers
- **GPS**
- Vehicle location systems
- Wireless LAN's

FINAL QUALITY INSPECTION


Finished parts are 100% tested for electrical parameters and visual/ mechanical characteristics. Each production lot is evaluated on a sample basis for:

- · Static Humidity: 85°C, 85% RH, 160 hours
- · Endurance: 125°C, IR, 4 hours

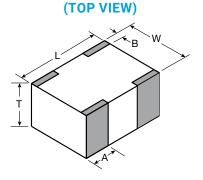
TERMINATION

Nickel/ Lead freeSolder coating (Sn100) compatible with automatic soldering technologies: reflow, wave soldering, vapor phase and manual.

HOW TO ORDER



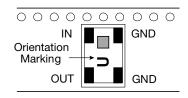
DIMENSIONS



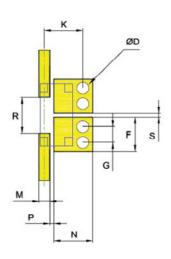
mm (inches)

()			
L	3.08±0.1 (0.121±0.004)		
W	1.60±0.1 (0.063±0.004)		
Т	0.87±0.1 (0.034±0.004)		
Α	0.61±0.25 (0.028±0.010)		
В	0.35±0.15 (0.014±0.006)		

TERMINAL AND LAYOUT (TOP VIEW)



RECOMMENDED PAD LAYOUT



mm (inches)

•	,
F	1.70±0.05 (0.067±0.002)
G	0.78±0.05 (0.031±0.002)
К	1.91±0.10 (0.075±0.004)
М	0.54±0.025 (0.021±0.001)
N	1.93±0.05 (0.076±0.002)
Р	0.21±0.04 (0.008±0.002)
R	1.80±0.04 (0.071±0.002)
s	0.20±0.04 (0.008±0.002)
D	0.60±0.10 (0.024±0.004)

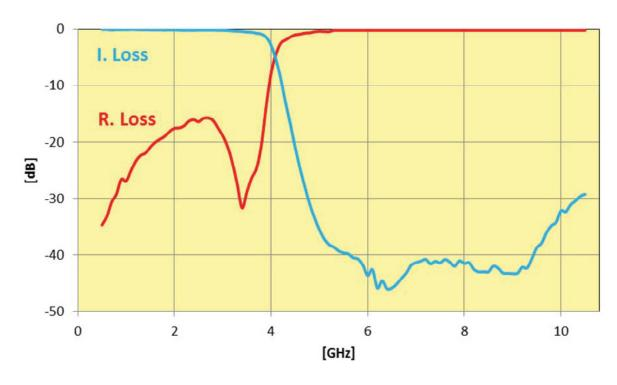
Thin-Film RF/Microwave Filters 1206 High Performance Low Pass 8W LP1206A3600ASTR - SMD Termination



ELECTRICAL CHARACTERISTICS

P/N	I.Loss @ 3.6GHz	R.Loss @ 3.6GHz	Attenuation
LP1206A3600ASTR	0.7dB max.	-25dB	-30dB at 5.04GHz -35dB at 7.2GHz -25dB at 10.8GHz

TYPICAL ELECTRICAL PERFORMANCE



081320

Thin-Film RF/Microwave Filters 1206 High Performance Low Pass 8W LP1206A3800ASTR - SMD Termination





ITF TECHNOLOGY

The ITF SMD Filter is based on thin-film multilayer technology. The technology provides a miniature part with excellent high frequency performance and rugged construction for reliable automatic assembly.

The ITF Filter is offered in a variety of frequency bands compatible with various types of high frequency wireless systems.

FEATURES

- Small size: 1206
- Frequency: 3.8GHz
- Sharp attenuation slope
- Characteristic impedance: 500hm
- Operating/Storage temp: -40°C +85°C

TR

- Low profile
- Rugged construction
- Taped and reeled
- Power handling: 8W

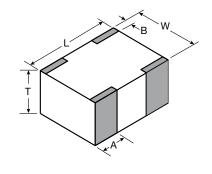
APPLICATIONS

- Mobile communications
- Satellite TV receivers
- **GPS**
- Vehicle location systems
- · Wireless LAN's

HOW TO ORDER



DIMENSIONS (TOP VIEW)



	mm (inche			
L	3.08±0.1 (0.121±0.004)			
w	1.60±0.1 (0.063±0.004)			
т	0.87±0.1 (0.034±0.004)			
A	0.61±0.25 (0.028±0.010)			
В	0.35±0.15 (0.014±0.006)			

FINAL QUALITY INSPECTION

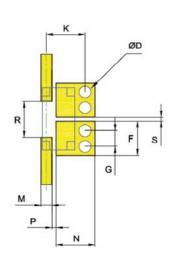
Finished parts are 100% tested for electrical parameters and visual/ mechanical characteristics. Each production lot is evaluated on a sample basis for:

- Static Humidity: 85°C, 85% RH, 160 hours
- Endurance: 125°C, IR, 4 hours

TERMINATION

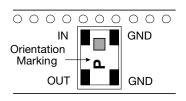
Nickel/ Lead freeSolder coating (Sn100) compatible with automatic soldering technologies: reflow, wave soldering, vapor phase and manual.

RECOMMENDED PAD LAYOUT



mı			
1.70±0.05 (0.067±0.002)			
0.78±0.05 (0.031±0.002) 1.91±0.10 (0.075±0.004)			
			0.54±0.025 (0.021±0.001)
1.93±0.05 (0.076±0.002)			
0.21±0.04 (0.008±0.002)			
1.80±0.04 (0.071±0.002)			
0.20±0.04 (0.008±0.002)			
D 0.60±0.10 (0.024±0.004)			

TERMINAL AND LAYOUT (TOP VIEW)



Thin-Film RF/Microwave Filters 1206 High Performance Low Pass 8W LP1206A3800ASTR - SMD Termination



ELECTRICAL CHARACTERISTICS

P/N	I.Loss @ 3.6GHz	R.Loss @ 3.6GHz	Attenuation
LP1206A3800ASTR	0.8dB max.	-20dB	-35dB at 5.32GHz -28dB at 7.6GHz -33dB at 10GHz

TYPICAL ELECTRICAL PERFORMANCE

