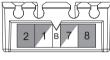
Simply45°

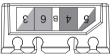
S45-3500B/W

Cat5E UTP 180° Keystone Jack 110 Style, Toolless, w/6 Color ID, 568B Wiring Label, ANSI/TIA 568.2-D, ISO/IEC 11801 Class D, UL

TERMINATION INSTRUCTIONS

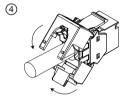
		TIA / EIA T568A	TIA / EIA T568B
JACK PIN DESIGNATIONS	1	White/Green	White/Orange
	2	Green	Orange
	3	White/Orange	White/Green
	6	Orange	Green
	4	Blue	
	5	White/Blue	
	7	White/Brown	
	8	Brown	



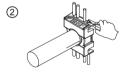




Strip off 1.6 inch of cable jacket.

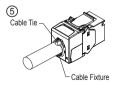


Secure the hinged outlet by closing the flaps completely.

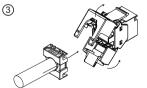


Insert a cable into the termination cap and fan out all four twisted pairs.

Following the instruction of the color-coded wire position printed on the termination cap, position conductors into the slots and make sure the conductors are in the proper slot. Trim the ends of the conductors.



Fasten a cable tie wrap to secure the cable fixture.



Install the termination cap to outlet, which will also allocate the conductors sitting on the slots.