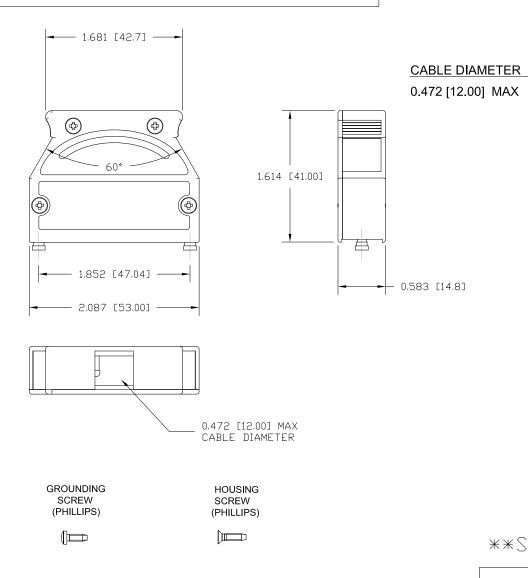
DESCRIPTION: 25 POSITION BACKSHELL - MULTI ENTRY - DIE CAST



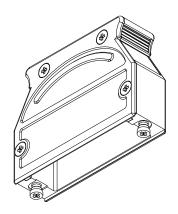
MATERIAL:

BACKSHELL: ZINC ALLOY COVER: ZINC ALLOY

MOUNTING SCREWS: STEEL, NICKEL PLATED HOUSING SCREWS: STEEL, ZINC PLATED

GROUNDING SCREW: STEEL, ZINC PLATED

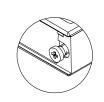
CABLE SLOT COVER: ZINC ALLOY OPERATING TEMP: -55°C TO +90°C



BACKSHELL KIT INCLUDES:

- (1) BACKSHELL
- (1) BACKSHELL COVER
- (2) MOUNTING SCREWS
- (4) HOUSING SCREWS
- (1) GROUNDING SCREW
- (2) CABLE SLOT COVER

**SEE PAGE 2 FOR CABLE CLAMPS



Mounting screw(s) shown to the left will not mate with any NorComp current hardware options. Please refer to NorComp 975M Series product page for slide lock hardware options (purchased separately).

RoHS COMPLIANT

MOUNTING

SCREW

(PHILLIPS)



THESE DRAWINGS AND SPECIFICATIONS ARE THE PROPERTY OF NorComp AND SHALL NOT BE REPRODUCED, COPIED OR USED AS THE BASIS FOR THE MANUFACTURE OR SALE OF APPARATUS WITHOUT WRITTEN PERMISSION.

DRAWN:

SLOT

COVER

M. SIGMON

DATE: 01/14/2014

UNITS = inch [mm]

DO NOT SCALE FROM DRAWING

NorComp

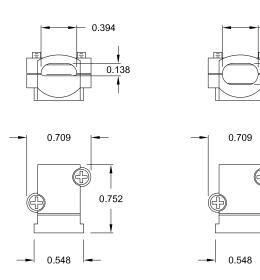
SCALE:	SHEET	OF
NTS	1	2
DWG NO.		

975M025-030R121

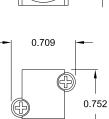
REV

2

CABLE CLAMPS ORDERED SEPARATELY



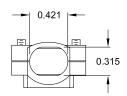
P/N 955-09-SR-4-7 CABLE RANGE = 0.157 - 0.276

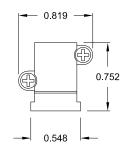


0.394

0.236

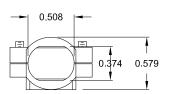
P/N 955-15-SR-7-10 CABLE RANGE = 0.276 - 0.394

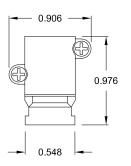






P/N 955-25-SR-9-12 CABLE RANGE = 0.354 - 0.472







P/N 955-37-SR-11-14 CABLE RANGE = 0.433 - 0.551

ROHS COMPLIANT



THESE DRAWINGS AND SPECIFICATIONS ARE THE PROPERTY OF NorComp AND SHALL NOT BE REPRODUCED, COPIED OR USED AS THE BASIS FOR THE MANUFACTURE OR SALE OF APPARATUS WITHOUT WRITTEN PERMISSION. DRAWN: M. SIGMON

01/14/2014

DATE:

UNITS = inch [mm]

NorComp

DO NOT SCALE FROM DRAWING SCALE: SHEET REV

NTS 2 2 DWG NO. 975M025-030R121