

CABLE ENTRY 60° CABLE ENTRY

GROUNDING SCREW (PHILLIPS) HOUSING SCREW (PHILLIPS)



MOUNTING SCREW (PHILLIPS) SLOT COVER





ROHS COMPLIANT

例

THESE DRAWINGS AND SPECIFICATIONS ARE THE PROPERTY OF NOrComp AND SHALL NOT BE REPRODUCED, COPIED OR USED AS THE BASIS FOR THE MANUFACTURE OR SALE OF APPARATUS WITHOUT WRITTEN PERMISSION.

DRAWN:

M. SIGMON

DATE:

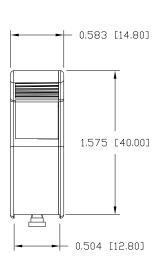
08/16/2016

MATERIAL:

BACKSHELL: ZINC ALLOY COVER: ZINC ALLOY

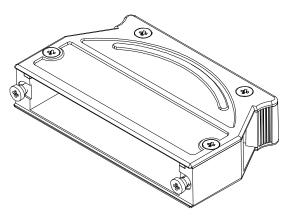
MOUNTING SCREWS: STEEL, NICKEL PLATED HOUSING SCREWS: STEEL, ZINC PLATED GROUNDING SCREW: STEEL, ZINC PLATED

CABLE SLOT COVER: ZINC ALLOY OPERATING TEMP: -55°C TO +90°C



CABLE DIAMETER

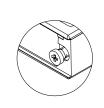
0.551 [14.00] MAX



BACKSHELL KIT INCLUDES:

- (1) BACKSHELL
- (1) BACKSHELL COVER
- (2) MOUNTING SCREWS
- (4) HOUSING SCREWS
- (1) GROUNDING SCREW
- (2) CABLE SLOT COVER

**SEE PAGE 2 FOR CABLE CLAMPS



Mounting screw(s) shown to the left will not mate with any NorComp current hardware options. Please refer to NorComp 975M Series product page for slide lock hardware options (purchased separately).

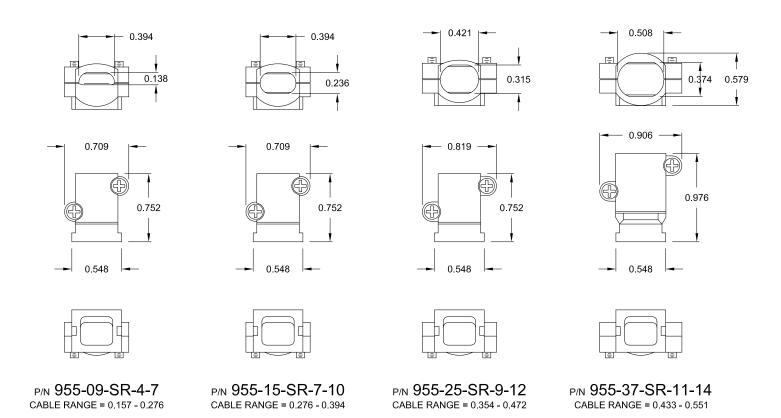
UNITS = inch [mm]

DO NOT SCALE FROM DRAWING



DWG NO.	975M	03	7- 0	30R121	
NTS		1		2	1
SCALE:	SHEET		OF		REV

CABLE CLAMPS ORDERED SEPARATELY







THESE DRAWINGS AND SPECIFICATIONS ARE THE PROPERTY OF NOrComp AND SHALL NOT BE REPRODUCED, COPIED OR USED AS THE BASIS FOR THE MANUFACTURE OR SALE OF APPARATUS WITHOUT WRITTEN PERMISSION.

DRAWN:
M. SIGMON
DATE:

08/16/2016

UNITS = inch [mm]





SCALE: SHEET 2
DWG NO. 2

975M037-030R121

REV

1